POWER IS OUR WORLD

About Product

IDE

IDEA generator sets are designed to be used as backup or continuous power supply. They are subjected to detailed load and performance tests in our production facilities in order to provide ideal performance and safe usage.



Power Output Values

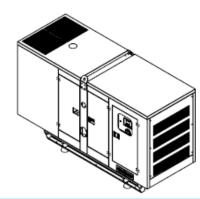
	Sta	Standby Power (ESP)		Prime Power (PRP)		
Voltage	kVA	kW	Ampere	kVA	kW	Ampere
400/231	50 kVA	40 kW	72	45 kVA	36 kW	65
_						


Standby Power (ESP) : This rating is for the supply of continuous electrical power at variable load , in the event of utility power failure. No overload is permitted.

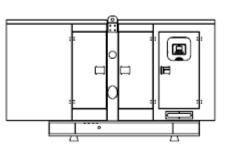
Prime Power (PRP) : This rating is for the supply of continuous electrical power at variable load. There is no limitation on the annual hours in operation and 10% overload power can be supplied for 1 hour in 12.

Weight And Dimensions

Туре	Width x Length x Height (mm)	Weight (kg)	Fuel Tank (Lt)	Sound dB(A) @7mt
Open	900x1750x1350 mm	820 kg	110 lt	-
Soundproofed	900x2400x1550 mm	1050 kg	110 lt	77









90 216 313 42 77 info@ideajenerator.com

REV NO:2020-00

IDEA Makina İmalat Sanayi Tic. Ltd. Şti. istanbul Deri O.S.B. Sama Cd. (12.Yol) No:7 TUZLA / İSTANBUL

> Tel : +90 216 313 42 77 I Fax : +90 216 313 42 79 www.ideajenerator.com I info@ideajenerator.com



POWER IS OUR WORLD

-				
12	n	G	Т	۱e
_		≤.		
		0		



Frequency		50 Hz		
Output Rating kW		42		
Manufacturer and Model		DHI N4105DS		
Fuel		Diesel		
Injection		Swirl		
Aspiration		Turbocharged		
Cylinders		4		
Bore and Stroke	mm	105 x 120		
Displacement	lt	4,15		
Cooling		Water		
Engine Oil Specification		SAE 15W40		
Compression Ratio		17:1		
Engine Oil Capacity	lt	13		
Coolant Capacity (incl.radiator)	lt	13		
Governor		Mechanical		
Air Filter		Dry element		
FUEL CONSUMPTION				
100 % Load	lt/h	10,4		
75 % Load	lt/h	7,8		
50 % Load	lt/h	5,2		
EXHAUST SYSTEM				
Maximum Temperature	°C	<600		
Exhaust Gas Flow	m³/min	4 <mark>,7</mark> 5		
Maximum Allowed Back Pressure	kPA	6,5		
Exhaust Flange Size (Internal Dia.)	mm	60		
AIR SYSTEM				
Intake Air Flow	m³/min	4,5		
Total Cooling Air Flow	m³/min	35		
STARTING SYSTEM		Y		
Starter Motor	kW	4,8		
Battery Capacity Ah		72		
Auxiliary Voltage	V	12		

Alternator

Poles	4 pole
Winding Connections	Star
Insulation	Class H
Enclosure	IP23
Exciter System	Self regulating Brushless
Voltage Regulator	AVR
Steady State Voltage Regulation	±1%
Bearing	Single bearing sealed
Coupling	Flexible disc
Cooling	Direct drive centrifugal blower fan



+90 216 313 42 77 info@ideajenerator.com IDEA Makina İmalat Sanayi Tic. Ltd. Şti.

İstanbul Deri O.S.B. Sama Cd. (12.Yol) No:7 TUZLA / İSTANBUL Tel : +90 216 313 42 77 I Fax : +90 216 313 42 79 www.ideajenerator.com I info@ideajenerator.com

REV NO:2020-00



INDUSTRIAL RANGE DATASHEET

POWER IS OUR WORLD

Control Panel IDP300

The new IDP300 genset controller is a cost effective modular genset controller ready for internet monitoring through plug-in modules.

Its main advantages are multifunctionality, support for multiple topologies, harmonic analysis and detailed power measurements.



Software features are complete with easy firmware upgrade through USB port. The Windows based PC software allows monitoring and programming through USB, RS-485, RS-232, Ethernet and GPRS.

The Rainbow Scada web service allows monitoring and control of an unlimited number of gensets from a single central location.

Optional Equipments

Some Optional Equipment IDEA Provides with Generator Sets;

- Remote radiator applications,
- Automatic fuel filling system,
- Fuel tank, oil pan, instrument panel, alternator, coil heaters,
- Synchronization systems,
- Generator output fuse,
- Mains generator transfer switches,
- Seismic solutions,
- Remote monitoring
- Other requested solutions

Reference Standards

IDEA Generator Sets are CE approved and comply with the following standards;

- Power according to ISO 3046 and ISO 8528
- EN 12100, EN 13857, EN 60204
- 2006/42/CE Machinery Safety
- 2006/95/EC Low Voltage
- 2004/108/CE EMC
- Ambient reference conditions 1000 mbar, 25 °C, 30 % relative humidity ISO8528

All the information in this leaflet is intended for general purposes only. IDEA reserves the right to change the specifications without notice.

