POWER IS OUR WORLD

About Product

IDE

IDEA generator sets are designed to be used as backup or continuous power supply. They are subjected to detailed load and performance tests in our production facilities in order to provide ideal performance and safe usage.



Power Output Values

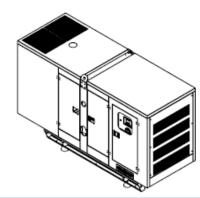
	Sta	Standby Power (ESP)		Prime Power (PRP)		
Voltage	kVA	kW	Ampere	kVA	kW	Ampere
400/231	570 kVA	456 kW	826,5	515 kVA	412 kW	747


Standby Power (ESP) : This rating is for the supply of continuous electrical power at variable load , in the event of utility power failure. No overload is permitted.

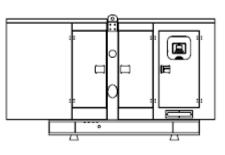
Prime Power (PRP) : This rating is for the supply of continuous electrical power at variable load. There is no limitation on the annual hours in operation and 10% overload power can be supplied for 1 hour in 12.

Weight And Dimensions

Туре	Width x Length x Height (mm)	Weight (kg)	Fuel Tank (Lt)	Sound dB(A) @1mt
Open	2000x3500x2350 mm	4000 kg	800 lt	-
Soundproofed	2000x5000x2650 mm	4600 kg	800 lt	83









90 216 313 42 77 info@ideajenerator.com

REV NO:2020-00

IDEA Makina İmalat Sanayi Tic. Ltd. Şti. istanbul Deri O.S.B. Sama Cd. (12.Yol) No:7 TUZLA / İSTANBUL

 Tel : +90 216 313 42 77
 I
 Fax : +90 216 313 42 79

 www.ideajenerator.com
 I
 info@ideajenerator.com



POWER IS OUR WORLD

-			
En	σ	n	
	Б'		<u> </u>



Frequency		50 Hz	
Output Rating	kW	510	
Manufacturer and Model		12V510TAD	
Fuel		Diesel	
Injection		Direct	
Aspiration		Turbocharged & Intercooled	
Cylinders		12	
Bore and Stroke mm		135 x 150	
Displacement	lt	25,8	
Cooling		Water	
Engine Oil Specification		SAE 15W40	
Compression Ratio		16	
Engine Oil Capacity	ine Oil Capacity It 42		
Coolant Capacity (incl.radiator)	lt	108	
Governor		Electronical	
Air Filter		Dry element	
FUEL CONSUMPTION			
100 % Load	lt/h	114,5	
75 % Load	lt/h	88	
50 % Load	lt/h	58,6	
EXHAUST SYSTEM			
Maximum Temperature	°C	600	
whaust Gas Flow m ³ /min		1 <mark>60</mark>	
Maximum Allowed Back Pressure	kPA	6	
Exhaust Flange Size (Internal Dia.)	mm	110	
AIR SYSTEM			
Intake Air Flow	m³/min	50	
Total Cooling Air Flow	m³/min	965	
STARTING SYSTEM		T	
Starter Motor	kW	11	
Battery Capacity	Ah	2x120	
Auxiliary Voltage	V	24	

Alternator

Poles	4 pole
Winding Connections	Star
Insulation	Class H
Enclosure	IP23
Exciter System	Self regulating Brushless
Voltage Regulator	AVR
Steady State Voltage Regulation	±1%
Bearing	Single bearing sealed
Coupling	Flexible disc
Cooling	Direct drive centrifugal blower fan



+90 216 313 42 77 info@ideajenerator.com IDEA Makina İmalat Sanayi Tic. Ltd. Şti.

İstanbul Deri O.S.B. Sama Cd. (12.Yol) No:7 TUZLA / İSTANBUL Tel : +90 216 313 42 77 I Fax : +90 216 313 42 79 www.ideajenerator.com I info@ideajenerator.com

REV NO:2020-00



INDUSTRIAL RANGE DATASHEET

POWER IS OUR WORLD

Control Panel IDP300

The new IDP300 genset controller is a cost effective modular genset controller ready for internet monitoring through plug-in modules.

Its main advantages are multifunctionality, support for multiple topologies, harmonic analysis and detailed power measurements.



Software features are complete with easy firmware upgrade through USB port. The Windows based PC software allows monitoring and programming through USB, RS-485, RS-232, Ethernet and GPRS.

The Rainbow Scada web service allows monitoring and control of an unlimited number of gensets from a single central location.

Optional Equipments

Some Optional Equipment IDEA Provides with Generator Sets;

- Remote radiator applications,
- Automatic fuel filling system,
- Fuel tank, oil pan, instrument panel, alternator, coil heaters,
- Synchronization systems,
- Generator output fuse,
- Mains generator transfer switches,
- Seismic solutions,
- Remote monitoring
- Other requested solutions

Reference Standards

IDEA Generator Sets are CE approved and comply with the following standards;

- Power according to ISO 3046 and ISO 8528
- EN 12100, EN 13857, EN 60204
- 2006/42/CE Machinery Safety
- 2006/95/EC Low Voltage
- 2004/108/CE EMC
- Ambient reference conditions 1000 mbar, 25 °C, 30 % relative humidity ISO8528

All the information in this leaflet is intended for general purposes only. IDEA reserves the right to change the specifications without notice.



REV NO:2020-00